


1500 Series Revolving Door



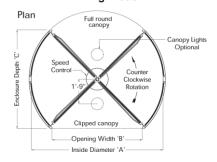
NARROW STILE, FULLY FRAMED DOOR DESIGNED FOR LONG LASTING HEAVY USAGE APPLICATIONS

- Narrow line flush glazed door and enclosure sections
- Concealed collapsing mechanism and speed control
- Bookfold wing position factory set for emergency egress
- Easily removed door wings to provide fast and efficient service
- Tempered glass in door wings
- Standard and custom models available



1500 Series Revolving Door

4-Wing Model



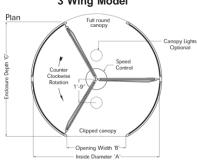
Standard 4-Wing Dimensions

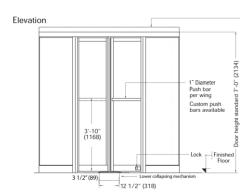
DOOR DIAMETER-A	OPENING WIDTH-B	ENCLOSURE DEPTH-C
*6' 6" (1981)	4' 5 1/4" (1353)	4' 10 5/8" (1489)
*7' 0" (2134)	4' 9 1/2" (1461)	5' 2 7/8" (1597)
*7' 6" (2286)	5' 1 3/4" (1568)	5' 7 1/8" (1705)
*8' 0" (2438)	5' 6" (1676)	5' 11 3/8" (1813)

Standard 3-Wing Dimensions

DOOR DIAMETER-A	OPENING WIDTH-B	ENCLOSURE DEPTH-C
*6' 6" (1981)	3' 0 3/8" (924)	5' 11 1/4" (1810)
*7' 0" (2134)	3' 3 3/8" (1000)	6' 4 1/4" (1937)
*7' 6" (2286)	3' 6 3/8" (1076)	6' 9 7/16" (2069)
*8' 0" (2438)	3' 9 3/8" (1153)	7' 2 5/8" (2200)

3 Wing Model





Custom Dimensions are available in almost any size. * Denotes standard size doors in 7' 0"(2134) height. All other sizes and heights are custom fabricated and finished to suit specific job requirements. IMPORTANT NOTICE: 3 -WING models have a smaller opening width and therefore we recommend that 2 units be considered for in/out traffic flow.

1500 Series Specifications:

Description	Standard Configuration	Options
Diameters	Shown Above	Consult Factory
Heights	7' inside height	Consult Factory
Wings	3 or 4	3 or 4
Sweeps	Felt – Rubber – Black	Consult Factory
Locks	Two	
Finishes	Anodized	Painted, Stainless Steel or Muntz Clad
Collapsing	Concealed	
Canopy	3" (75 mm), 6" (150 mm)	Consult Factory
Drum glass	5/16" (8mm)	7/16" or 1/4"
Wing glass	1⁄4" 6mm	Optional sizes when clad
Wing Rails/Stiles	Narrow	
Bottom bearings	Tapered, roller steel	
Speed control	Overhead, floor manual	Floor mounted hydraulic
Ceiling	One or two pieces	
Roof	Full circular	To match finish
Lights	2 optional	As requested
Custom Options	Consult Factory	